#### Journal of Contemporary Research in Social Sciences

ISSN: 2641-0249 Vol. 1, No. 6, pp. 136-150 2019 Publisher: Learning Gate DOI: 10.33094/26410249.2019.16.136.150 © 2019 by the authors; licensee Learning Gate

# Brand Related Capabilities and the Process of Integrated Marketing Communications (IMC): A Resource Based View (RBV)

Ayaz Ahmad<sup>1\*</sup>, Salniza Md. Salleh<sup>1</sup>, Selvan a/l Perumal<sup>1</sup>

<sup>1</sup>School of Business Management, College of Business, University Utara Malaysia, Sintok-Kedah, Malaysia.

Abstract: Purpose – This study aims at examining the effects of the brand related capabilities on the IMC process in consumer markets of Pakistan. It will extend the acceptability of the brand orientation scale in comparison to its application in retail industry only. Design/Methodology/Approach – Both brand management and IMC related literature was thoroughly reviewed to conceptually develop the links between the individual brand related capabilities and IMC process for empirical investigation. Findings – The results of the study established significantly positive relationship between the brands related capabilities and IMC process except for the functional capability. The main contribution is conceptual theorization of distinct, value adding, symbolic and functional capabilities with the IMC process and obtaining statistically significant results for the hypothesized relationships. Originality – This study takes the position of individual capabilities in contrast to studies on aggregate effect of brand orientation on the IMC process in the context of consumer companies operating in Pakistan.

Keywords: Antecedents, Resources, Capabilities, Integrated marketing communications, Distinctive, Value added, Symbolic, Functional.

## 1. Introduction

The wider literature on Integrated Marketing Communication (IMC) has recognized the importance of IMC process and consider it an essential component of the business and corporate strategy (e.g., Duncan and Mulhern, 2004; Kitchen and Schultz, 2009; Kliatchko and Schultz, 2014; Porcu et al., 2016; Tafesse and Kitchen, 2017). These scholars defined and operationalized the IMC in different perspectives. The literature in this regard agrees upon the fact that IMC has developed into a concrete concept, management philosophy and a business and strategic process (Duncan and Mulhern, 2004; Kitchen and Burgmann, 2015; Kliatchko, 2008; Kliatchko and Schultz, 2014; Porcu et al., 2016; Tafesse and Kitchen, 2017). Based on the process based definition of IMC, Reid (2005) and more recently Luxton, Reid, and Mavondo (2015) conceptualized the IMC process as a firm level capability that combines certain marketing and non-marketing inputs of organization and transform them into market and brand related outcomes. In line with the arguments in the resource-based marketing literature (O'Cass and Weerawardena, 2010; O'Cass and Sok, 2014), IMC carries the potential to affect the market and brand related performance of a firm.

Based on this definition and conceptualization, IMC process is a market-related planning and deployment mechanism and hence a capability of a firm to achieve optimum communications' results.

This operationalization is in line with the IMC definition by (Duncan and Moriarty, 1997), extended by scholarly authors (Kerr and Patti, 2013; Luxton et al., 2015; Reid, 2005). Thus, IMC process being consistent with the RBV perspective, is designed to bring the brand marketing communication's elements into a well-coordinated process that communicate cohesive and consistent messages to the stakeholders.

Despite significant contribution in the field of IMC, past literature is vague and lacking a clearly understandable role of the organizational antecedents that may possibly affect the IMC process. Several early definitions have included and suggested the use of several antecedents in the marketing communication process (e.g., Duncan and Moriarty, 1998; Eagle and Kitchen, 2000; Luck and Moffatt, 2009; Madhavaram, Badrinarayanan, and McDonald, 2005; Porcu, Barrio-García, and Kitchen, 2012). However, lack of empirical research on such antecedent factors or resources does not let these relationships to be established so far.

In contrast, to scholarly work (Luxton, Reid, and Mavondo, 2017) on brand orientation and IMC capability, this study takes the position of individual capabilities (related to brand), rather an aggregate effect of brand orientation on the IMC process. Furthermore, this study widens the scope of the brand related capabilities with respect to their application in other than brand related domains by assessing their effect on the IMC process in Pakistani Consumer companies. This study will extend the acceptability of the brand orientation scale in contrast to view retail industry alone.

## 2. Conceptual Foundations

## 2.1. Brand Capabilities - A Comprehensive Review

Being brand oriented has been widely recognized by academic scholars in the last one decade (e.g., Balmer, 2013; Baumgarth, Merrilees, and Urde, 2013; Gromark and Melin, 2011; Urde, Baumgarth, and Merrilees, 2013). Fundamental to brand management is the importance attributed to identity of a brand i.e., the brand value ascribed (Balmer, Greyser, and Urde, 2009; Urde et al., 2013) through the brand itself or through brand related marketing communications. Brand identity undoubtedly provides a strong base to the existence of a certain brand and gives an initial direction of how and what brand related activities to be undertaken to develop certain values of a brand.

Several authors (e.g., Foley and Fahy, 2009; Hooley et al., 2005; Morgan, Vorhies, and Mason, 2009; Vorhies, Orr, and Bush, 2011) argue that firms holding certain capabilities can gain a superior advantage or outcome by utilizing the resource base of the firms – meaning that resources alone may not be getting a competitive advantage unless utilized by capabilities of the firm. In relation to marketing, branding practices are considered fundamental to competitive or superior outcome (e.g., Aaker, 1996; Keller, 2009; Keller and Lehmann, 2006; Lane Keller, 2001). For instance, it differentiates the marketing offer of a firm from its competing firms and improves the image of the products and services offered. Numerous authors (e.g., Balmer, 2013; Morgan et al., 2009; Orr, Bush, and Vorhies, 2011; Vorhies et al., 2011) argue that the RBV assists in understanding the link between marketing resource e.g., branding and a lasting value.

Consistent with the resource-based view (RBV), branding process is a market-related asset that can accrue a firm a superior performance (Buttenberg, 2015; Hooley et al., 2005; Srivastava, Fahey, and Christensen, 2001). Investigations in the marketing domain with respect to market based-assets and their role in the marketing strategies shed light on the important role of such resources and relate them to the marketing activities and market valuation (Varadarajan, Jayachandran, and White, 2001).

Firms holding a brand orientation concept, regard their brands as strategic resource of the firm (Urde, 1994, 1997). Henceforth, it directs optimal inputs in brand related processes of the organization. Bridson and Evans (2004), conceptualized the brand orientation as a multidimensional construct comprising the values and beliefs that a firm holds and the behavior or action that a firm takes, by encapsulating both the philosophical and behavioral perspectives. However, Bridson et al. (2013), are more focused and in line with the behavioral perspective, by defining brand orientation as;

'The degree to which the organizations value their brands and its practices are orientated towards building brand capabilities'.

Yet, this conceptualization was initially made to fit with the retail industry and labelled as Retail Brand Orientation (RBO). Nevertheless, it highlights the business and functional level focus on brands that offers reasonable support for relationships with all stakeholders regardless of the brand level (Bridson and Evans, 2004). It also elaborates the importance of clear brand identity and embeds an

appropriate 'market-sensing system' to manage stakeholders' relationship with the brand under focus. Hence, the benefit of broader conceptualization can be utilized across sectors and contexts. To this end, this conceptualization best fit in the context of this study as it has been developed in line with the RBV perspective. This conceptualization encapsulates four distinct brand related capabilities that enable a brand to be unique, exhibit its functionality, add further value to the product or service and bear a symbolic meaning.

#### 2.2. Brand Related Capabilities and IMC Process

Several scholarly authors in the field of IMC and brand management (e.g., Aaker, 2009; Duncan and Moriarty, 1998; Einwiller and Boenigk, 2012; Keller, 2009; Keller, Parameswaran, and Jacob, 2011; Kitchen and Schultz, 2003; Lane Keller, 2001) agree on the notion that 'overall business practices of a company reflects communication dimensions' i.e., their overall and business missions, corporate values, culture and business practices, to respond to market inquiries that affect the relationships between the market and brand. This implies that 'everything transmits or sends a message' i.e., every action of the company and brand elements themselves is means to convey the message (s) to the stakeholders. With respect to the role of the brand and its related capabilities, the following discussion elaborates the facilitating role as antecedents to the IMC process.

The four dimensions of this construct are undoubtedly presented as unique brand related capabilities. However, the utilization of these capabilities may not be restricted to specific use in the brand related activities, rather these may be utilized for other strategic purposes in an organization e.g., planning the marketing communication activities, that shall be discussed further while discussing their relationship with IMC process.

## 2.2.1. Distinctive Capability and IMC Process

Review of the brand related literature e.g. (Aaker and Joachimsthaler, 2012; Bridson and Evans, 2004; Bridson et al., 2013; Evans, Bridson, and Rentschler, 2012; Keller, 2009; Kotler, 2009) witnesses that brands have the potential and hence, an ability to distinct themselves from the other brands. For instance, distinct brand elements of both tangible (name, logo, trademark etc.) and intangible nature (slogan, mantra etc.) have the ability to differentiate itself from the other competing brands (Keller et al., 2011). Thus, brands bearing distinctive capability can be further utilized in other brand related activities e.g., brand extensions, brand endorsements, strengthen brand-market associations etc. (e.g., Keller et al., 2011; Kotler, 2009). Furthermore, this can be exploited for the purpose of brand related marketing communications to enable the IMC managers to plan and execute accordingly.

In relation to the link between brand orientation and IMC, both the concepts emphasize the creation of brand identity. However, this brand distinction at consumer end can be attributed to both the inbuilt ability of the brand and/or related marketing communications made to the consumer audience. It implies that distinctive capability of a brand may make the brand unique, yet the importance of being communicated cannot be overlooked. It can be inferred that the resultant brand distinctiveness is the outcome of the amalgamation of the distinctive capability of a brand and a coherent communication campaigns planned and executed to the stakeholders. It suggests that the absence of either will result in poor outcome - meaning that a poor placement of a distinctive brand may not bring desired distinction to a brand and vice versa. It can be argued that the brand distinctive capability facilitates the planning and implementation of the IMC process by providing a premise to the whole process. Hence, this relationship can be hypothesized as following;

H1. Brand distinctive capability will have a significant and positive effect on the IMC Process.

## 2.2.2. Value Adding Capability and IMC Process

Value adding capability is the ability of a brand and/or organization to add value to a brand beyond its functional value (Keller and Lehmann, 2003; Keller et al., 2011; McEnally and De Chernatony, 1999). According to these authors, this ability is somewhat more than the value of utilitarian nature e.g.,

emotions, fun, experience, entertainment etc., by adding or associating features and attributes beyond functionality. Reid, Luxton, and Mavondo (2005) argue that value adding activities have moved farther to focus on attributes like experience, service recovery, expectations and emotions etc. Such value addition takes the brands to next level i.e., potential or augmented level (Keller and Lehmann, 2001).

Various touch points from a primary exposure or interaction of a brand with a customer to a well-planned advertising campaigns can add value to the brand under focus (Clow, 2007; Donald and Clow, 2010). Indeed, most of these touch points are the results of the brand elements and marketing communications. Thus, it can be argued that IMC process increase the chances of interaction between a brand and customers. The value addition accrued to the inbuilt capability may further be extended if communicated properly to the target customers. Thus, it can be contended that the overall additional value of a brand is the result of the inbuilt capability of a brand and related marketing communications. likewise, this capability provides a strong base to the IMC process. In line with these arguments this relationship can be posited as;

H3. Brand value capability will have a significant and positive effect on the IMC Process.

#### 2.2.3. Symbolic Capability and IMC Process

Symbolic capabilities reflect the ability of a brand to associate strong emotions and symbolic meaning, appeal and expressions that reflect the personality, beliefs and values of the target market (Holt, 2003) see in (Bridson et al., 2013). This kind of additional value may be achieved through some innate characteristics of a brand (Malär et al., 2012). However, it may not stands true in the other cases, yet requiring properly planned IMC activities to be executed to produce an additional value of a brand (Auty and Elliott, 1998; Dobni and Zinkhan, 1990; Klink, 2000). For instance, numerous brands through their brand names, symbols, logos and other brand elements may inherently carry the potential of producing symbolic value. However, this value may be created sometime by associating the brand with the other brands or borrowing secondary associations and communicated through the marketing communications. However, the presence or desire to create such image must accompany proper marketing communications.

Several brand management studies (Hammerl et al., 2016; e.g., Keller et al., 2011; Van Rompay, Pruyn, and Tieke, 2009) witness the existence of such symbolic values that are attributed to inherent capability of the brands. However, many such brands are well suited examples that do create such symbolic value by borrowing secondary associations in their properly planned and executed communications (Landa, 2005; Lane Keller, 2001). Thus, it can be argued that this added value may be the result of the primary and / or secondary association that may be inherent to the brand or somewhat borrowed and communicated through the IMC programs. consistent with this reasoning, it can be posited that brand symbolic capability as a market related resource (Bridson et al., 2013) provides a base for to the IMC programs. This inter-dependent relationship can be hypothesized as under;

H3: Brand symbolic capability will have a significant and positive effect on the IMC Process.

#### 2.2.4. Functional Capability and IMC Process

Functionality of a brand refers to the extent it satisfies the basic needs of a target market (Park, Jaworski, and MacInnis, 1986). Several scholars (Bridson and Evans, 2004; Bridson et al., 2013; Evans et al., 2012) agree with the underlying ability of a brand to relate functionality of a brand with the rational needs and wants of the target customers. This dimension has also gained strong support and agreement of the scholarly authors (e.g., Aaker, 2009; Aaker and Joachimsthaler, 2012; De Chernatony, 2010; Keller et al., 2011) in the brand management field.

In relation to the IMC process, brands may be capable of being functional or carrying functional utility, however, they may not be successfully perceived as desired. For instance, brands may be able to provide functional utility, yet fails to receive a desired functional image due to absence of consumer interaction or proper communication that could create such image in the minds of consumers. Furthermore, many products may be providing similar level of utility resulting in parity like situations

for consumers. Yet, achieving a distinctive position in the eyes of consumers may be attributed to the communication process that makes it different. It implies that this distinctive image is based on functionality of the brand that was communicated to consumer audience in different manners. For instance, (Moriarty et al., 2014) are of the view that 'how you say' is important in parallel to 'what you say'. One specific brand may communicate the same functional benefits with a different advertising appeal that may be clicked and liked by consumer audience in relation to competitive brands (Donald and Clow, 2010). It implies that IMC managers require brand related inputs to plan and execute IMC campaigns.

These arguments pose a scenario where the functional capability of a brand can directly affect the IMC process. One can contend that IMC process takes into account the existing capabilities of a brand, related business and corporate objectives and other factors while planning and implementing marketing communications activities. Moreover, it is vital for the IMC process to create cohesive and consistent messages (e.g., Kliatchko, 2008; Porcu et al., 2016; Tafesse and Kitchen, 2017) that in the absence of such functional capabilities may weaken the claims of the communicated messages (Keller, 2009). Thus, the relationship between brand's functional capability and IMC process can be posited as below; H4. Brand Functional capability will have a significant and positive effect on the IMC Process.

Extending these arguments, it can be argued, whether it is an inherent characteristic of a brand or a borrowed association, it requires to be leveraged through well planned and coordinated IMC programs to earn a superior or competitive outcome. Consistent with the RBV perspective, IMC being a process and hence, a capability of planning and implementing communication activities, requires to be developed to combine all brand related capabilities to materialize the associated benefits.

## 3. Methodology

#### 3.1. Sample and Data Collection

A list of consumer companies was generated using the media monitoring reports to reach the actual product and service providers who are involved in most of the promotional activities. A total of 102 survey forms were collected from the managers with brand related communication responsibilities. The unit of analysis in this study is the primary brands under the direct control of the respondents. With respect to survey questionnaire, minor revisions were incorporated in the survey items after discussing with several managers and academicians of the field. Following two-three reminders, the final response rate was 29% usable survey forms. The high response rate can be attributed to several reminders and self-administration of the survey. The final responses comprised several business areas including both goods and service; targeted to final consumers (refer Table 1). The final set is a good representative of the consumer companies operating in Pakistan, with an almost 39.2% of different services and 61% of the goods market. The involvement of the companies in the multiple marketing communications activities was ensured with demographic related information in the survey questionnaire. Most of the responding managers were employed for more than 3-4 years in the same organizations.

#### 3.2. Measurement of Variables

Preexisting construct measures have been used in this study. Brand related capabilities are based on the brand orientation construct developed by (Bridson and Evans, 2004; Bridson et al., 2013). Distinctive capability is reflective measure with 4-items. Functional and value adding capabilities were based on reflective 2-items scales. Symbolic capability measure is reflected with 3-items. The IMC capability scale was based on Duncan and Moriarty (1997) mini audit 20 items scale with five reflective dimensions. All items were measured on 7-point Likert type scales where '1 = Strongly Disagree and 7 = Strongly Agree'. It is important to note that the IMC measurement is different than the measures used in several studies for marketing capabilities in broader sense e.g., (Hooley et al., 2005; O'Cass, Ngo, and Siahtiri, 2015; O'Cass and Sok, 2014), that recognize the importance of the marketing communication mix as a general capability of a firm rather a deeper insight into specific nature of IMC capability.

Table 1.

Demographic Profile of Respondents and Companies.

Demographics	Category	Frequency	%age	
Job tenure	3-4 years	42	41.2%	
	5-6 years	35	34.3%	
	6-7	22	22.6%	
	Above 7 years	03	0.03%	
	Relevant	102	100%	
Job Position	•	•		
Type of brand/company				
	Consumer Services	40	39.2%	
	Consumer Goods	62	61.8%	
Marketing Communications	s' Activities Performed			
	Above the line activities	102		
	Below the line activities	09	100%	
	4	35	8.8%	
	5	27	34.3%	
	6	21	26.5%	
	7	10	20.6%	
	8	102	9.8%	

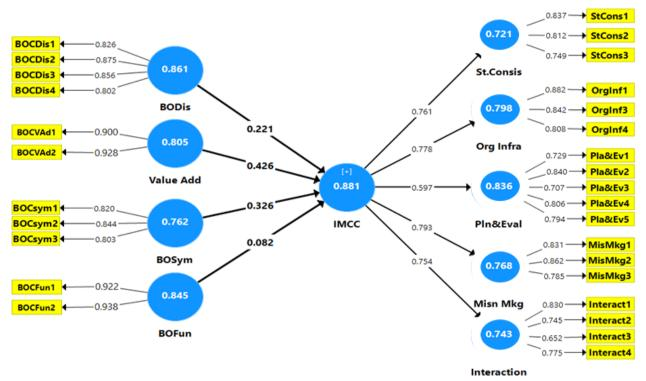


Figure 1.
Direct Path Coefficient of the Structural Model (PLS Algorithm).

#### 3.3. Data Analysis Process

Partial Least Square – Structural Equation Modelling (PLS-SEM) was used to estimate the proposed theoretical model, with the help of SmartPLS V. 3.2.8 (Ringle, Wende, and Becker, 2015). Statistical significance of the path coefficients was determined through the use of bootstrapped

procedure with a re-sample of 1000. Several scholars (e.g., Hair et al., 2012; Hair Jr et al., 2016; Reinartz, Haenlein, and Henseler, 2009) argue that PLS is used as a statistical tool for analysis for the last 30 years, offering several benefits to the researchers. It poses no distributional assumptions (Chin, 1998) and relaxes the stringent criteria of normality with cautions (Hair Jr et al., 2016, p. 20). With respect to minimum sample size, this study adopts the recommended approach (Hair Jr et al., 2016, p. 21), using G\*Power tool for determining the minimum sample size. The results obtained for the total sample size was observed as 85 (for details refer to G\*Power calculations in Annexure A). The usable and complete survey forms (102) are well above the required sample size.

Since the survey data were collected from a single source, Common Method Variance (CMV) could be a possible issue. To rule out the presence of CMV, Harman's single factor test was run with all items loaded in SPSS V.21 for Confirmatory Factor Analysis (CFA). They were assessed through unrotated factor solution, extracting 8 factors with a total variance of 66.7%. The first factor's variance was observed to be 29.39% of the total variance (Annexure B for details). It suggests that no single factor contributes most of the variance (MacKenzie and Podsakoff, 2012), indicating no threat of CMV.

#### 3.4. Analysis and Findings

Table 2 summarizes the descriptive statistics, measurement constructs and the reliability of all the constructs used in the model. As exhibited in Figure 1 all the four brand related capabilities were measured as first order reflective measures. IMC capability was modelled to a higher order construct with five reflective dimensions.

#### 3.5. Measurement Model Analysis

To establish convergent validity as recommended by (Hair et al., 2012; Hair Jr et al., 2016, p. 105), Factor Loadings, Composite Reliability (CR) and Average Variance extracted (AVE) were used. All the loadings for the final model were above 0.6 except two items of the IMC-planning and evaluation dimension and 1-item for IMC- organizational infrastructure dimension that were recorded below 0.4 and subsequently removed one by one to attain the quality of data. All the retained items were observed to have loading scores ranged from 0.652 to a maximum of 0.928. Furthermore, all the construct measures met the criteria of AVE > 0.5 ranging from 0.567 to 0.836. To establish internal consistency, the CR values were assessed to meet the threshold of 0.7 (Chin, 2010; Hair Jr et al., 2016). All the CR values are well above the threshold which ranged from 0.839 to 0.928.

Once the convergent validity was established, the discriminant validity was assessed through the well-known Fornell and Larcker (1981) criterion. Both the higher and lower-order factors met the criterion by comparing the AVE scores with the squared correlations. All the scores were observed to be higher than the squared correlations exhibited in Table 3. To be in line with the recently introduced criterion of heterotrait-monotrait (HTMT) ratio of correlations (Henseler, Ringle, and Sarstedt, 2015), this study further assessed the measurement constructs for HTMT ratio to establish discriminant validity.

A threshold of 0.90 is accepted (Teo, Srivastava, and Jiang, 2008), however, the values for HTMT ratio < 0.85 are recommended under the conservative approach (Henseler et al., 2015). Exhibited in Table 3a all the values for HTMT ratio are below the stringent criterion of 0.85 that implies that the measuring constructs are valid.

#### 3.6. Structural Model

To assess the predictive power of the structural model, the  $R^{2}$  value was calculated. The value of  $R^{2}$  indicates the total variance contributed by the exogenous variables in the endogenous variable (Barclay, Higgins, and Thompson, 1995). All the four brand related capabilities posited in this study, explain 62% of the variance. The bootstrapping procedure with a resample of 1000 was followed to determine path estimates and t-statistics for the proposed structural paths.

**Table 2.**Measurement Model and Descriptive Results

Construct	Items	Cronbach's Alpha	Loadings	CR	AVE
Brand Distinctive Capability		0.861		0.906	0.706
First Order Reflective	BOCDis1		0.826		
(M=4.57, S.D=1.08)	BOCDis2		0.875		
	BOCDis3		0.856		
	BOCDis4		0.802		
Brand Value Added Capability	BOCVAd1	0.805	0.900	0.910	0.836
First Order Reflective	BOCVAd2		0.928		
(M=4.80, S.D=1.25)					
Brand Symbolic Capability		0.762		0.863	0.677
First Order Reflective	BOCSym1		0.820		
(M=4.85, S.D=1.06)	BOCSym2		0.844		
, ,	BOCSym3		0.803		
Brand Functional Capability	,	0.845		0.928	0.865
First Order Reflective	BOCFun1		0.922		
(M=4.45, S.D=1.35)	BOCFun2		0.938		
Integrated Marketing Communications	20014112	0.881	0.000	0.882	0.599
Capability Second-Order Reflective		0.001		0.002	0.000
(M=4.54, S.D=0.89)					
Strategic Consistency		0.725		0.844	0.644
First Order Reflective Dimension	ST.Consis1	0.725	0.837	0.044	0.044
First Order Rejective Dimension	ST.Consis1		0.837		
	ST.Consis2		0.812		
0 : 6 + +	ST.Consiss	0.501	0.749	0.040	0.041
Org. infrastructure	One Infus 1	0.721	0.000	0.842	0.641
First Order Reflective Dimension	Org.Infra1		0.882		
	Org.Infra3		0.842		
DI : 1E 1 /:	Org.Infra4	0.000	0.808	0.000	0.000
Planning and Evaluation	DI OF	0.836	0 = 00	0.883	0.603
First Order Reflective Dimension	Pla&Eva1		0.729		
	Pla&Eva2		0.840		
	Pla&Eva3		0.707		
	Pla&Eva4		0.806		
	Pla&Eva5		0.794		
Mission Marketing		0.768		0.866	0.683
First Order Reflective Dimension	MisMkg1		0.831		
	MisMkg2		0.862		
	MisMkg3		0.785		
Interactivity		0.743		0.839	0.567
First Order Reflective Dimension	Interact1		0.830		
	Interact2		0.745		
	Interact3		0.652		
	Interact4		0.775		

**Table 3.**Discriminant Validity - Fornell - Larcker Criterion.

Constructs	Distinctiveness	Functionality	Symbolic	IMCC	Value Added
Distinctiveness	0.840				
Functionality	0.132	0.930			
Symbolic	0.413	0.507	0.823		
IMCC	0.521	0.014	0.647	0.579	
Value Added	0.413	0.109	0.540	0.487	0.914

Journal of Contemporary Research in Social Sciences

ISSN: 2641-0249

Vol. 1, No. 6, pp. 136-150, 2019

10.33094/26410249.2019.16.136.150 © 2019 by the authors; licensee Learning Gate

Figure 2 and Table 4 presents the results obtained from the structural model analysis with the bootstrapped procedure in PLS-SEM. Distinctive brand capability was found to have a significant and positive association with the IMC process ( $H_1$ :  $\beta = 0.221$ , t=2.991 at p<0.05). It supports the hypothesized relationship that link the two in a positively significant relationship. The value adding capability of a brand was found to have statistically significant positive relationship with the firms IMC process (H2:  $\beta = 0.426$ , t=5.461 at p<0.05) supporting the proposition that value adding capability works as an antecedent or facilitation to the IMC process of planning and implementing marketing communications.

Table 3a. Discriminant Validity - Heterotrait-Monotrait Ratio (HTMT).

Constructs	Distinct	Funct	Symb	Interact	Misn Mkg	Infrastr	Plan&Eval	Consis
Distinctiveness								
Functionality	0.163							
Symbolic	0.509	0.032						
Interactivity	0.408	0.095	0.599					
Misn Marketing	0.563	0.086	0.674	0.585				
Infrastructure	0.458	0.078	0.625	0.634	0.747			
Plan&Eval	0.392	0.128	0.533	0.481	0.305	0.306		
Consistency	0.505	0.099	0.654	0.584	0.842	0.677	0.324	
Value Add	0.493	0.108	0.686	0.709	0.708	0.555	0.558	0.636

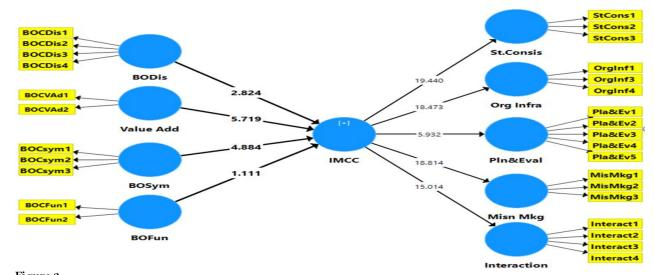


Figure 2. Direct Path Coefficient of the Structural Model (Bootstrapping).

Results of the Structural Model (Bootstrapped).

Structural Path(s)			β	SE	T value	P Values	Bootstrap	ped C.I	
							(1-Tail)	5.0%	95.0%
H1	Distinctive	$\rightarrow$	IMCC	0.221	0.074	2.991	0.002	0.102	0.347
H2	Value Added	$\rightarrow$	IMCC	0.426	0.078	5.461	0.000	0.290	0.540
Нз	Symbolic	<b></b>	IMCC	0.326	0.068	4.808	0.000	0.206	0.437
H4	Functionality	$\rightarrow$	BOC	0.082	0.073	1.129	0.130	-0.045	0.190

**Note:** p<0.05 (t>1.645).

Distinctive - Brand Distinctive Capability; Functional - Brand Functional Capability; Symbolic - Brand Symbolic Capability; Value Added - Brand Value Adding Capability; IMCC-Integrated Marketing Communications Capability.

Journal of Contemporary Research in Social Sciences ISSN: 2641-0249 Vol. 1, No. 6, pp. 136-150, 2019

10.33094/26410249.2019.16.136.150 © 2019 by the authors; licensee Learning Gate Brand bearing symbolic capability was also found to have a direct positive and statistically significant relationship with the firm IMC process (H3:  $\beta = 0.326$ , t = 0.4.808 at p<0.05). Unexpectedly, brand's functional capability could not prove its statistically significant positive relation with the IMC process (H4:  $\beta = 0.082$ , t = 1.129 at p<0.05), straddling a zero in between the confidence intervals.

#### 4. Discussion and Conclusion

The results clearly delineate that brand related capabilities plays an important role of facilitating the IMC process of planning and implementation. As formerly mentioned, this study utilized the RBV perspective (Vorhies, Morgan, and Autry, 2009; Vorhies et al., 2011) to underpin the whole process of leveraging brand related capabilities towards the IMC process. All the brand related capabilities tested in this study proved to be positively related to the IMC process. The brand functional capability among the other hypothesized relationships could not prove statistically significant. However, its positive link implies that it may also come true if the sample size is increased or these capabilities are seen in the presence of certain other factors e.g., customer orientation, competitor orientation that serve as a precipitate (Urde, 1994; Urde et al., 2013) to the brand oriented capabilities. These brand related capabilities provide a solid base to the brand and IMC managers to build the IMC programs in alignment to the existing capabilities of the brand. The resultant IMC effectiveness can also be posited in the future studies to seek an insight of the role played by these capabilities in the brand and IMC related performance outcomes. The results obtained partially substantiate the brand-IMC related studies that evaluated the aggregate brand orientation or brand capabilities and related it with the IMC process (Luxton et al., 2017; Reid et al., 2005). In addition, it encourages the applicability of the brand related capabilities to empirically test in other domains of marketing and corporate process.

#### References

Aaker, D.A. (1996). Measuring brand equity across products and markets. California Management Review, 38(3): 102-120.

Aaker, D.A. (2009). Managing brand equity. Simon and Schuster.

Aaker, D.A. & Joachimsthaler, E. (2012). Brand leadership. Simon and Schuster.

Auty, S. & Elliott, R. (1998). Fashion involvement, self-monitoring and the meaning of brands. Journal of Product & Brand Management, 7(2): 109-123.

Balmer, J.M. (2013). Corporate brand orientation: What is it? What of it? Journal of Brand Management, 20(9): 723-741.

Balmer, J.M., Greyser, S.A. & Urde, M. (2009). Uncovering the corporate brand's core values. Management Decision, 47(4): 616-638.

Barclay, D., Higgins, C. & Thompson, R. (1995). The partial least squares (PLS) approach to casual modeling: Personal computer adoption ans use as an illustration.

Baumgarth, C., Merrilees, B. & Urde, M. (2013). Brand orientation: Past, present, and future. Journal of Marketing Management, 29(9-10): 973-980.

Bridson, K. & Evans, J. (2004). The secret to a fashion advantage is brand orientation. International Journal of Retail & Distribution Management, 32(8): 403-411.

Bridson, K., Evans, J., Mavondo, F. & Minkiewicz, J. (2013). Retail brand orientation, positional advantage and organisational performance. The International Review of Retail, Distribution and Consumer Research, 23(3):245-264.

Buttenberg, K. (2015). The classification of customer-and brand-oriented marketing capabilities. Transnational Marketing Journal, 3(1): 26-44.

Chin, W.W. (1998). The partial least squares approach to structural equation modeling. Modern Methods for Business Research, 295(2): 295-336.

Chin, W.W. (2010). "How to write up and report pls analyses". In: *Handbook of partial least squares*. Springer: pp: 655-690.

Clow, K.E. (2007). Integrated advertising, promotion and marketing communications, 4/e. Pearson Education India.

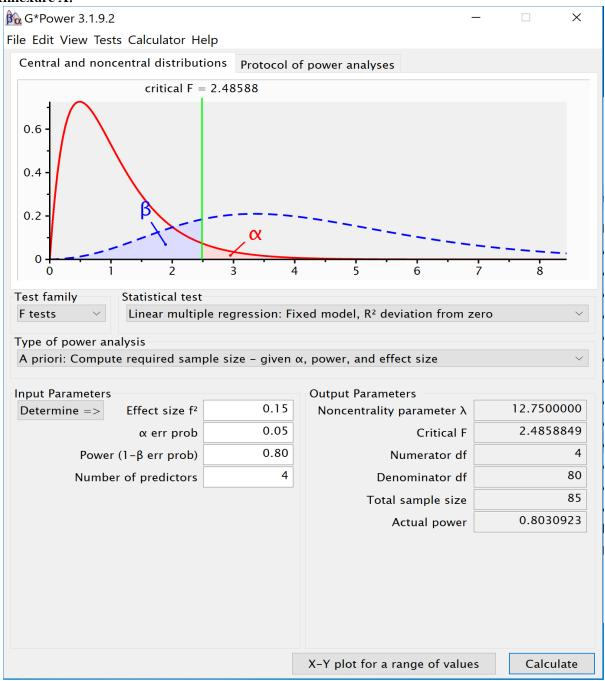
De Chernatony, L. (2010). Creating powerful brands. Routledge.

- Dobni, D. & Zinkhan, G.M. (1990). In search of brand image: A foundation analysis. NA-Advances in Consumer Research, 17:110-119.
- Donald, B. & Clow, K.E. (2010). Integrated advertising. Promotion, and Marketing Communication, 21301.
- Duncan, T. & Moriarty, S. E. (1998). A communication-based marketing model for managing relationships. Journal of Marketing, 62(2): 1-13.
- Duncan, T.R. & Moriarty, S.E. (1997). Driving brand value: Using integrated marketing to manage profitable stakeholder relationships. Irwin Professional Publishing.
- Duncan, T.R. & Mulhern, F. (2004). A white paper on the status, scope and future of imc (from imc symposium sponsored by the imc programs at northwestern university and the university of denver). New YorN: McGraw-Hill: 9.
- Eagle, L. & Kitchen, P.J. (2000). IMC, brand communications, and corporate cultures. European Journal of Marketing, 34(5/6):667-686. Available at: 10.1108/03090560010321983.
- Einwiller, S.A. & Boenigk, M. (2012). Examining the link between integrated communication management and communication effectiveness in medium-sized enterprises. Journal of Marketing Communications, 18(5): 335-361. Available at: 10.1080/13527266.2010.530055.
- Evans, J., Bridson, K. & Rentschler, R. (2012). Drivers, impediments and manifestations of brand orientation: An international museum study. European Journal of Marketing, 46(11/12): 1457-1475.
- Foley, A. & Fahy, J. (2009). Seeing market orientation through a capabilities lens. European Journal of Marketing, 43(1/2): 13-20. Available at: 10.1108/03090560910923201.
- Fornell, C. & Larcker, D.F. (1981). Evaluating structural equation models with unobservable variables and measurement error. Journal of Marketing Research, 18(1):39-50.
- Gromark, J. & Melin, F. (2011). The underlying dimensions of brand orientation and its impact on financial performance. Journal of Brand Management, 18(6): 394-410.
- Hair, J.F., Sarstedt, M., Ringle, C.M. & Mena, J.A. (2012). An assessment of the use of partial least squares structural equation modeling in marketing research. Journal of the Academy of Marketing Science, 40(3): 414-433.
- Hair Jr, J.F., Hult, G.T.M., Ringle, C. & Sarstedt, M. (2016). A primer on partial least squares structural equation modeling (pls-sem). Sage Publications.
- Hammerl, M., Dorner, F., Foscht, T. & Brandstätter, M. (2016). Attribution of symbolic brand meaning: The interplay of consumers, brands and reference groups. Journal of Consumer Marketing, 33(1):32-40.
- Henseler, J., Ringle, C.M. & Sarstedt, M. (2015). A new criterion for assessing discriminant validity in variance-based structural equation modeling. Journal of the Academy of Marketing Science, 43(1):115-135.
- Holt, D.B. (2003). Brands and branding. Boston, MA: Harvard Business School.
- Hooley, G.J., Greenley, G.E., Cadogan, J.W. & Fahy, J. (2005). The performance impact of marketing resources. Journal of Business Research, 58(1): 18-27.
- Keller, K.L. (2009). Building strong brands in a modern marketing communications environment. Journal of Marketing Communications, 15(2-3): 139-155. Available at: 10.1080/13527260902757530.
- Keller, K.L. & Lehmann, D.R. (2001). The brand value chain: Linking strategic and financial performance. Tuck School of Business, Dartmouth College.
- Keller, K.L. & Lehmann, D.R. (2003). How do brands create value? Marketing Management, 12(3): 26-31.
- Keller, K.L. & Lehmann, D.R. (2006). Brands and branding: Research findings and future priorities. Marketing Science, 25(6): 740-759.
- Keller, K.L., Parameswaran, M. & Jacob, I. (2011). Strategic brand management: Building, measuring, and managing brand equity. Pearson Education India.
- Kerr, G. & Patti, C. (2013). Strategic IMC: From abstract concept to marketing management tool. Journal of Marketing Communications, 21(5):317-339. Available at: 10.1080/13527266.2013.786748.
- Kitchen, P.J. & Burgmann, I. (2015). Integrated marketing communication: Making it work at a strategic level. Journal of Business Strategy, 36(4): 34-39.
- Kitchen, P.J. & Schultz, D.E. (2003). Integrated corporate and product brand communication (1). Journal of Competitiveness Studies, 11(1):66.
- Kitchen, P.J. & Schultz, D.E. (2009). IMC: New horizon/false dawn for a marketplace in turmoil? Journal of Marketing Communications, 15(2-3): 197-204. Available at: 10.1080/13527260903003793.
- Kliatchko, J. (2008). Revisiting the imc construct: A revised definition and four pillars. International Journal of Advertising, 27(1): 133-160.

- Kliatchko, J.G. & Schultz, D.E. (2014). Twenty years of imc: A study of ceo and cmo perspectives in the Asia-pacific region. International Journal of Advertising, 33(2):373. Available at: 10.2501/ija-33-2-373-390.
- Klink, R.R. (2000). Creating brand names with meaning: The use of sound symbolism. Marketing Letters, 11(1): 5-20.
- Kotler, P. (2009). Marketing management: A south asian perspective. Pearson Education India.
- Landa, R. (2005). Designing brand experience: Creating powerful integrated brand solutions. Cengage Learning.
- Lane Keller, K. (2001). Mastering the marketing communications mix: Micro and macro perspectives on integrated marketing communication programs. Journal of Marketing Management, 17(7-8): 819-847. Available at: 10.1362/026725701323366836.
- Luck, E. & Moffatt, J. (2009). IMC: Has anything really changed? A new perspective on an old definition. Journal of Marketing Communications, 15(5):311-325.
- Luxton, S., Reid, M. & Mavondo, F. (2015). Integrated marketing communication capability and brand performance. Journal of Advertising, 44(1): 37-46.
- Luxton, S., Reid, M. & Mavondo, F. (2017). Imc capability: Antecedents and implications for brand performance. European Journal of Marketing, 51(3):421-444.
- MacKenzie, S.B. & Podsakoff, P.M. (2012). Common method bias in marketing: Causes, mechanisms, and procedural remedies. Journal of Retailing, 88(4): 542-555.
- Madhavaram, S., Badrinarayanan, V. & McDonald, R.E. (2005). Integrated marketing communication (IMC) and brand identity as critical components of brand equity strategy: A conceptual framework and research propositions. Journal of Advertising, 34(4):69-80.
- Malär, L., Nyffenegger, B., Krohmer, H. & Hoyer, W.D. (2012). Implementing an intended brand personality: A dyadic perspective. Journal of the Academy of Marketing Science, 40(5): 728-744.
- McEnally, M.R. & De Chernatony, L. (1999). The evolving nature of branding: Consumer and managerial considerations. Academy of Marketing Science Review, 2(1): 1-16.
- Morgan, N.A., Vorhies, D.W. & Mason, C.H. (2009). Market orientation, marketing capabilities, and firm performance. Strategic Management Journal, 30(8): 909-920.
- Moriarty, S., Mitchell, N.D., Wells, W.D., Crawford, R., Brennan, L. & Spence-Stone, R. (2014). *Advertising: Principles and practice.* Pearson Australia.
- O'Cass, A., Ngo, L.V. & Siahtiri, V. (2015). Marketing resource-capability complementarity and firm performance in b2b firms. Journal of Business & Industrial Marketing, 30(2): 194-207. Available at: 10.1108/jbim-05-2012-0087.
- O'Cass, A. & Weerawardena, J. (2010). The effects of perceived industry competitive intensity and marketing-related capabilities: Drivers of superior brand performance. Industrial Marketing Management, 39(4): 571-581. Available at: 10.1016/j.indmarman.2009.04.002.
- O'Cass, A. & Sok, P. (2014). The role of intellectual resources, product innovation capability, reputational resources and marketing capability combinations in firm growth. International Small Business Journal, 32(8):996-1018.
- Orr, L.M., Bush, V.D. & Vorhies, D.W. (2011). Leveraging firm-level marketing capabilities with marketing employee development. Journal of Business Research, 64(10): 1074-1081.
- Park, C. W., Jaworski, B. J. & MacInnis, D. J. (1986). Strategic brand concept-image management. Journal of Marketing, 50(4): 135-145.
- Porcu, L., Barrio-García, S. & Kitchen, P.J. (2012). How integrated marketing communications (IMC) works? A theoretical review and analysis of its main drivers and effects / how does integrated marketing communication (cim) work? A theoretical revision and an analysis of its antecedents and effects. Communication and Society, 25(1):313.
- Porcu, L., del Barrio-García, S., Alcántara-Pilar, J.M. & Crespo-Almendros, E. (2016). Do adhocracy and market cultures facilitate firm-wide integrated marketing communication (IMC)? International Journal of Advertising: 1-21.
- Reid, M. (2005). Performance auditing of integrated marketing communication (IMC) actions and outcomes. Journal of Advertising, 34(4): 41-54. Available at: 10.1080/00913367.2005.10639208.
- Reid, M., Luxton S. & Mavondo, F. (2005). The relationship between integrated marketing communication, market orientation, and brand orientation. Journal of Advertising, 34(4): 11-23. Available at: 10.1080/00913367.2005.10639210.
- Reinartz, W., Haenlein, M. & Henseler, J. (2009). An empirical comparison of the efficacy of covariance-based and variance-based sem. International Journal of Research in Marketing, 26(4):332-344.

- Ringle, C.M., Wende, S. & Becker, J.-M. (2015). Smartpls 3. Boenningstedt: SmartPLS GmbH. Available from: http://www.smartpls.com.
- Srivastava, R.K., Fahey, L. & Christensen, H.K. (2001). The resource-based view and marketing: The role of market-based assets in gaining competitive advantage. Journal of Management, 27(6): 777-802.
- Tafesse, W., & Kitchen, P. J. (2017). IMC-an integrative review. International Journal of Advertising, 36(2), 210-226.
- Teo, T.S., Srivastava, S.C. & Jiang, L. (2008). Trust and electronic government success: An empirical study. Journal of Management Information Systems, 25(3):99-132.
- Urde, M. (1994). Brand orientation-a strategy for survival. Journal of Consumer Marketing, 11(3): 18-32.
- Urde, M. (1997). Märkesorientering [brand orientation]. Lund: Lund University Press (PhD Dissertation).
- Urde, M., Baumgarth, C. & Merrilees, B. (2013). Brand orientation and market orientation—from alternatives to synergy. Journal of Business Research, 66(1):13-20.
- Van Rompay, T.J., Pruyn, A.T. & Tieke, P. (2009). Symbolic meaning integration in design and its influence on product and brand evaluation. International Journal of Design, 3(2): 19-26.
- Varadarajan, P.R., Jayachandran S. & White, J.C. (2001). Strategic interdependence in organizations: Deconglomeration and marketing strategy. Journal of Marketing, 65(1):15-28.
- Vorhies, D.W., Morgan, R.E. & Autry, C.W. (2009). Product-market strategy and the marketing capabilities of the firm: Impact on market effectiveness and cash flow performance. Strategic Management Journal, 30(12): 1310-1334.
- Vorhies, D.W., Orr, L.M. & Bush, V.D. (2011). Improving customer-focused marketing capabilities and firm financial performance via marketing exploration and exploitation. Journal of the Academy of Marketing Science, 39(5): 736-756.

### Annexure A.



## Annexure B.

 $Harman's\ Single\ Factor\ Test\ for\ Assessing\ CMV$ 

**Total Variance Explained** 

Component	Initial	Eigenvalu	es	Extract	tion Sums	of Squared	Rotation Sums of Squared		
•		Ü		Loading	gs	•	Loadings		
	Total % of Cumula		Cumulative	ve Total % of C		Cumulative	Total % of		Cumulative
		Variance	%		Variance	%		Variance	%
1	9.113	29.396	29.396	9.113	29.396	29.396	3.683	11.881	11.881
2	2.691	8.681	38.077	2.691	8.681	38.077	3.101	10.004	21.885
3	2.148	6.929	45.006	2.148	6.929	45.006	3.065	9.888	31.773
4	1.828	5.896	50.902	1.828	5.896	50.902	2.590	8.354	40.126
5	1.388	4.477	55.379	1.388	4.477	55.379	2.323	7.493	47.619
6	1.266	4.085	59.464	1.266	4.085	59.464	2.223	7.170	54.789
7	1.199	3.867	63.331	1.199	3.867	63.331	1.853	5.979	60.768
8	1.045	3.373	66.704	1.045	3.373	66.704	1.840	5.936	66.704
9	.998	3.221	69.924						
10	.916	2.954	72.878						
11	.893	2.882	75.760						
12	.799	2.579	78.339						
13	.663	2.138	80.477						
14	.642	2.071	82.547						
15	.585	1.888	84.436						
16	.533	1.719	86.155						
17	.502	1.621	87.776						
18	.500	1.614	89.390						
19	.461	1.486	90.876						
20	.421	1.359	92.234						
21	.374	1.207	93.441						
22	.328	1.057	94.498						
23	.298	.961	95.459						
24	.254	.820	96.279						
25	.210	.679	96.958						
26	.206	.664	97.622						
27	.197	.635	98.256						
28	.183	.589	98.845						
29	.147	.473	99.318						
30	.123	.398	99.716						
31	.088	.284	100.000						

Extraction Method: Principal Component Analysis.

10.33094/26410249.2019.16.136.150 © 2019 by the authors; licensee Learning Gate